
Pro-Technology Windows and Doors






Premium Vinyl Windows


PRO-TECH 177 SETTING THE STANDARD IN WINDOWS



State of the Art Technology More than thirty years of research and development are built into every fully welded Pro-Tech 177 Series replacement window, producing state-of-the-art designs using advanced production techniques. A technologically advanced fabrication process allows compound shapes to be fusion welded at sill corners, producing a window that is actually stronger than conventional welded windows. Innovative technology means unparalleled styling and top performance for homes



of distinction.







Sliders and Picture Windows

In our fully welded slider and picture window, the advantages of our technology produces a sophisticated, uncluttered look.

ENGINEERED FEATURES YOU CAN EXPECT





Fusion Welded Frame and Sash: The utmost in strength and integrity

Warm Edge Technology: Low conductivity spacer provides barrier to heat transfer in insulating glass unit

Night Vent Latch: Allows for ventilation with security.

Low Profile Routered-in Tilt Latches: Color matched low profile latches for a neat appearance

Composite Reinforcement: For maximum strength and thermal efficiency

Optional Fiberglass Insulation: In frame and sash to improve thermal performance

Stainless Steel Constant Force Balance: Trouble free, maintenance free.Provides smooth operation

Fully Welded Double Wall Interior Dam Leg: With fin-seal weather-stripping for improved strength and optimal air and water performance.

Storm Interlock: Integral sill and meeting rail lock and prevents sash from bowing under structural stress

Double Hung Tilt-In Window Systems:

The ultimate in vinyl window technology, both frame and sash parts of our window systems are fusion welded. No screws, no gaps, just outstanding performance and ENERGY STAR efficiency in an exceptional slim-line window design.

- Half screens standard; Optional full screens also available.
- Companion Bows, Bays, Casements, Patio Doors and Architectural Shapes.

Color Options

Standard solid color Creme White or Optional Desert Tan; Natural Oak or Cherry interior Wood Grain with Creme White or Desert Tan exterior; Bronze or Cocoa exterior over Creme White interior.

2 Lite & 3 Lite Sliders

- Sashes lift out for easy cleaning. But for added security, only lift out from the inside.
- Heavy duty tandem brass rollers allow for easy operation.
- Independent weep holes for excellent drainage.
- Sashes have equal-size glass for an appealing appearance.(2 lite only)







PRO-TECH 177 CASEMENT & AWNING WINDOWS



Casement Windows


Classic Beauty and Effortless Operation makes this a one-of-a-kind casement window system. A beveled frame, slimlines, and maximum glass exposure combine to create a sleek appearance. Advanced window technology gives the design many operational advantages.

Virtually Unlimited Styles

include awnings, left and right single casements, fixed picture windows and two, three, four & five lite multiple units. Awnings, casements, and picture windows are able to be constructed in horizontal or vertical configurations with an internal mullion system, and unlimited architectural shapes







Awning Windows

The welded awning combined with the picture window produces a sophisticated, uncluttered look with a great view.

PRO-TECH 177 BAY & BOW WINDOWS





Enduring Beauty

Enjoy contemporary styling and bring more natural light into your home with our classic bay or bow window. Distinctive, yet highly practical,these windows brighten interiors dramatically.



Elements of Styles

Our bays and bows are fully customizable to match your home décor. Choose from a width range of 49" to 144"; any of our stylish grid options or none at all; 10°, 30° or 45° baywindows; four lite or five lite bow windows. Center and end vents are available in picture window, double hung or casement in the combination of your choosing. Jamb widths are also customizable to suit your every need.



PRO-TECH 177 SERIES SLIDING PATIO DOORS





Make a Grand Entrance

Create light and inspirational views in your living space with our premium patio door. This rigid vinyl door is an inviting transition from outside to inside or from room to room. This beautifully engineered system is designed with all the performance features important to you. Weather-tight frames combined with the natural insulating qualities of vinyl greatly reduce heat and cold transfer providing year-round comfort. Made from high quality, energy-efficient, virtually maintenance-free vinyl, these doors ensure satisfaction and lasting performance.

Choose from a variety of styles that will add brightness and beauty to your home. Add side lights, custom transoms and decorative grids to express your unique taste and your homes' architectural style.



Patio Door Options

Add side lights, custom transoms and decorative grids to express your unique taste and your homes' architectural style.

The low rise sill is designed to minimize tripping and keeps water out.

STATE OF THE ART IN PERFORMANCE TECHNOLOGIES

Be Comfortable With Your Energy Bill

The high energy performance of the 177 Series Windows have the combined factors of a Warm Edge spacer and High Performance Low-E glass. Combine these technologies with an Argon gas fill and you will maximize your energy performance and decrease your heating and cooling costs. In the winter months, Low-E helps keep heated air inside and cold air outside. In the summer, Low-E helps keep cool air in and hot air out. Low-E also blocks up to 84% of the harmful ultraviolet rays which can fade carpets, draperies and artwork. In addition since Argon gas is six times more dense than air, it greatly reduces the transfer of hot and cold-adding even more thermal efficiency. It is this combination of Warm Edge and Low-E/Argon filled glass that helps you save on your heating and cooling costs.



COMPARE THE FEATURES & BENEFITS OF INSULATING GLASS

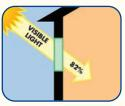
Standard Clear **Insulating Glass**



Cooler In The Summer

The total solar energy transmitted through Slocomb High Performance Low-E Glass is almost 63% less than that transmitted by standard clear insulating glass.

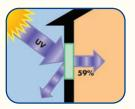
- Lower SHGC numbers mean less summer heat
- Keeps interiors cooler
- Helps reduce cooling energy cost



Transmits Visible Light

Slocomb High Performance Low-E Glass transmits about 80% as much desirable visible light as standard clear insulating glass.

- Provides exterior appearance similar to clear glass
- Provides glare control in bright, sunny climates



Reduces Ultraviolet Energy Slocomb High Performance Low-E Glass reduces fabric-fading UV energy 90% more effectively than standard clear insulating glass.

· Helps protect interior furnishings, fabrics and carpets from fading



Warmer In The Winter

The winter nighttime R-Value (insulating value) of Slocomb High Performance Low-E Glass is as much as 88% better than standard clear insulating glass.

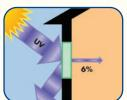
- Higher R-values mean higher performance
- Reduces furnace heat loss
- · Helps reduce heating energy

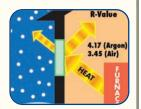
High Performance

Low-E Glass









Superior Energy Savings Performance

177 Double Hung

U-Value .26

R-Value

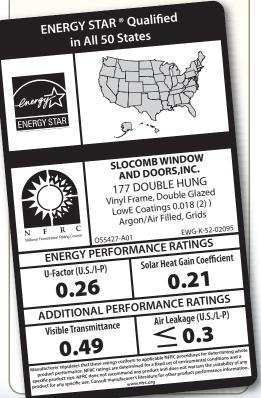
*With LowE, Argon and Insulated Frame and Sash.

Superior energy savings and thermal performance of .26 U-factor exceeds all **NFRC and ENERGY STAR** requirements.

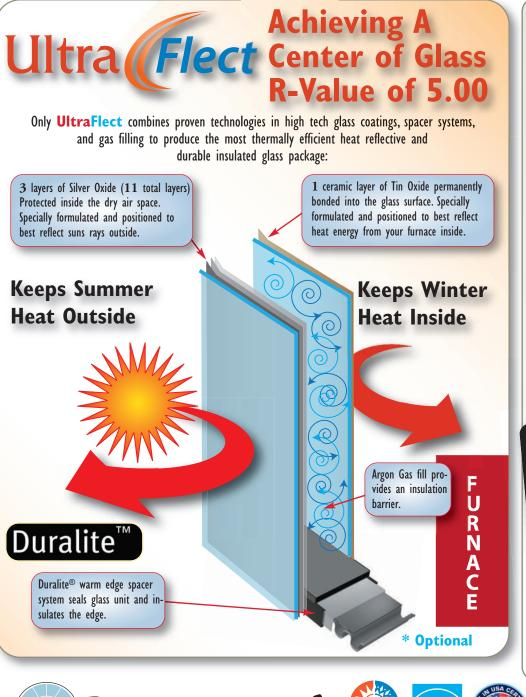
*Optional







ULTRAFLECT... THE TOP PERFORMING DUAL GLASS OPTION



Independent Laboratory Test Results

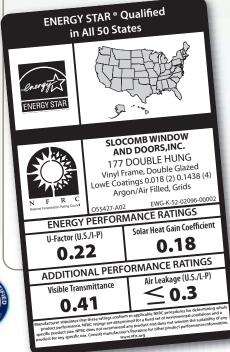
U-Factor = 0.22 • SHGC = 0.19 • VT = .45

Optional UltraFlect exceeds all ENERGY STAR qualifications, including the new standards that went into effect January 2010, and is eligible for a federal tax credit under Section 25C

WARNING: Some companies quote center-ofglass or other U-Factor and Solar Heat Gain Coefficients. (Some don't even know the difference, Don't be fooled!)

ASK TO SEE THE NFRC RATING STICKER, and COMPARE.

* Optional





www.slocombwindows.com

A member of the Earthwise Group





Authorized Distributor: